

Visualize the invisible





Intelligent image processing technology that sets the standard for non-destructive testing







Down to the last detail

In non-destructive testing (NDT), every detail counts: whether you are inspecting a gas pipeline, a critical weld, a jet engine or even a painting by Van Gogh. When it comes to revealing details, Flash! digital radiography image processing sets the standard.

Combining 25+ years of experience and patents with next-generation technology, this intelligent software automatically optimizes your digital radiographs quickly and consistently. The balanced presentation of different densities and materials lets you see all the subtle details in one single image, with no manual adjustments.

The latest version uses advanced algorithms to achieve cutting-edge imaging quality, with more than 50,000,000,000 calculations per image, or 1,000 calculations per pixel. Yet it effortlessly adjusts image data to the sensitivity level of the human eye.

You get exquisite image quality and comfortable reading, with a faster, smoother workflow that enhances your productivity, maximizes your resources and gives your customers peace of mind. Lead in excellence: with Flash!



Sharp



Smart



Simple



Sharp

Next-level imaging

Selecting the right imaging hardware has a major impact on image quality – but the software you choose is just as important!

Flash! uses innovative, proven and leading image processing technology that offers high image quality. Images are made consistent, regardless of the operator, for easier reading and more confident reviewing.



Smart

A layered perspective

With Flash! you see more, with a clear vision of both high- and low-density areas, in a single image. Intelligent image processing automatically minimizes noise while maximizing details.

You can read images quickly, **viewing all the layers in a glance without manual adjustments**. No unsharp masking or edge enhancement creating artefacts. No over- or under-shooting around higher-density areas. No window leveling required. Flash! provides optimal image quality even with minimal contrast. The invisible becomes visible, and the material no longer hides radiographic secrets from you.



Good to go!


Flash! is **easy to learn and use**, and doesn't require specialized training. **Operator independent**, it automatically adjusts to variations in density, materials, geometry, radiation quality, etc. The software **saves time and effort** for operator and inspector, so you get more out of your human and material resources.

Clear confidence: the next generation Flash!



With the latest version of Flash!, **Waygate Technologies continues to set the standard**. New algorithms and state-of-the-art technologies further enhance the already excellent image quality, offering more detail and easier evaluation. **The result is even greater confidence in NDT**.

Flash! works as a layer on top of the image, without altering the raw data or the measurements made. Whether you need to keep images for 5 years or 50, data integrity is ensured.



Don't be a bottleneck!



When every second counts, you don't want inspection to create a bottleneck that slows down operations. With **one-click image processing**, your non-destructive testing becomes part of a smooth, **efficient workflow** that makes inspections faster and keeps everybody's tasks moving forward.



"We visited 20 companies and more than 40 level 2/3 reviewers, asking their input on 1,800 images enhanced with the new Flash! With 94%, they clearly indicated their preference for the new version. They were all convinced that having Flash! is no longer a 'nice to have', but became 'need to have'."

Steven Wissels

Global Product Manager Field Radiography, Waygate Technologies

Flash! forward in your imaging

Flash! intelligent image processing has been proven globally; now let us prove it to you. Already, over 1,600 installations around the world rely on Flash!



Flash! image processing technology offers you:

- Excellent, consistent image quality across CR and DR platforms
- Enhanced productivity and optimized resources
- Optimal rendering of all relevant imaging data, optimized for the human eye
- Robust image processing against variations (density, geometry, radiation quality, exposure settings, etc.)
- Smooth workflow at the operator and reviewer/verification levels
- High contrast even at lower dose
- Two versions: Flash! (for general use) and Flash! OG (optimized for Oil & Gas)
- DICONDE* -compliant
- * Digital imaging and communication in nondestructive evaluation: a global standard for handling, sharing, storing and transmitting information between DICONDE-compliant systems.



+150,000 inspections/day powered by Flash!


10x faster interpretation 100% consistent image quality

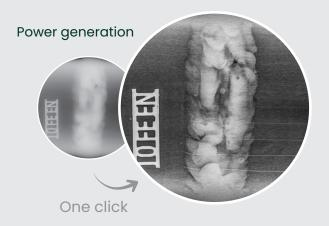
50,000,000,000 calculations per image


in one click

calculations per pixel in one click











Contact your local sales representative for a demo.

Discover how Flash! can help to get the best image quality, while enhancing workflow and productivity.

bakerhughesds.com/flash



Copyright 2020 Baker Hughes Company. All rights reserved.

bakerhughesds.com