



Power-transmission solutions for industrial applications



Oil and gas applications



References

8,000+



Products

Epicyclic

· Low speed

High speed



Segments

Compressors

• Steam/gas turbines

• Diesel generators, expanders, pumps, FD/ID fans



Power range

0.5-100 MW



Weight

2-30 tons









Power applications



References

4,000+



Products

• Epicyclic

- · Low speed
- High speed



Segments

• Steam/gas turbines

• Diesel generators expanders, pumps, FD/ID fans




Power range

0.5-100 MW



Weight

2-30 tons









Cement applications



References

300+



Products

• Single, double, and triple-stage parallel shaft

• Epicyclic

• Split torque



Segments

• Pulverizers grinding—ball mills, high-pressure grinder

• Kiln drives




Power range

0.3-3 MW



Weight









Mining applications



References

600+



Products

• Single, double, and triple-stage parallel shaft

Epicyclic



Segments

Crushing-pulverizers

• Grinding, ball mills

• SAG mills, kiln drives



Power range

0.3-3 MW



Weight









Rubber/tire applications



References

400+



Products

• Single, double, and triple-stage parallel shaft

Multiple-output shafts



Segments

• Calendars, mills, mixers, pin-barrel extruders



Power range

0.3-3 MW



Weight









Plastics applications



References

900+



Products

• Single, double, and triple-stage parallel shaft

Multiple-output shafts



Segments

Mixers

Melt pumps

Extruders/pelletizers



Power range

0.3-3 MW



Weight









Metal applications



References

2,000+



Products

• Single, double, and triple-stage parallel shaft

Multiple-output shafts



Segments

Rolling mills

• Winders/rewinders, z mills




Power range

0.3-5 MW



Weight









Sugar applications



References

700+



Products

• Single, double, triple, and quad-stage parallel shaft

Epicyclic

• Split torque



Segments

• Cane knife, crushers, mills , diffusers



Power range

0.5-2 MW



Weight









Marine bluewater applications

For medium and high-speed diesels, steam and gas turbine, electric motor drives



References

1,300+



Products

 Single, two-stage, and compound gears for fixedpitch and controllable-pitch wheels

- Parallel shaft
- Epicyclic



Segments

Large yachts, high-speed ferries

- Offshore supply vessels
- Articulating tug barges (ATB), ship-assist tugs, dredges



Power range

1-30 MW



Weight

3-50 tons









Marine brownwater applications

For medium and low-speed diesels, and electric motor drives



References

2,000+



Products

• Single, two stage, and compound gears for fixedpitch and controllable-pitch wheels

Parallel shaft

Eepicyclic



Segments

Workboats/pushboats

• Tugs, ferries, bulk carriers, dredges, cutter heads



Power range

1-15 MW



Weight









Marine military applications

For medium and high-speed diesels, steam and gas turbine, and electric-motor drives



References

1,300+



Products

 Single, two-stage, and compound gears for fixedpitch, controllable-pitch, and water jets

• Parallel shaft, bevel, and epicyclic



Segments

• Surface vessels, offshore patrol craft

• Midshore patrol vessels

• Frigates, cutters, hovercraft



Power range


1-30 MW



Weight

3-50 tons









Chemical and process applications



References

2,000+



Products

• Single and double-stage parallel shaft

• Epicyclic



Segments

Compressors, pumps, fans, blowers, expanders, extruders, and mixers



Power range

0.5-60 MW



Weight

2-30 tons









Hydro applications



References

400+



Products

• Single and double-stage parallel shaft

• Epicyclic



Segments

 Hydropower generators, tidal power, flood control, desalination plants



Power range

0.3-20 MW



Weight











